

The future of heating . . . today





the comfort of underfloor heating
the simplicity of heated skirting





As Seen On:



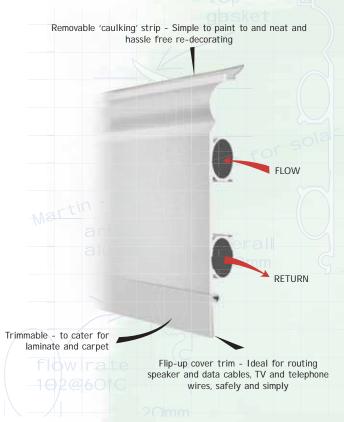






What is ThermaSkirt?

ThermaSkirt[®] is a high tech alloy polymer extrusion that provides you with a heated skirting board. Warm water flows through the patented integral oval tubes and heats the skirting front. This distributes the heat quickly and evenly all around the room, at low level - just like under floor heating.



Comfort

ThermaSkirt[®] can make the room feel comfortable at lower operating temperatures. This can save up to 25% on your annual heating costs and significantly reduce your carbon footprint.

Control

ThermaSkirt[®] is able to respond in minutes, whatever your floor construction or finish, and being able to control the heating so quickly enables you to use just enough energy, only when you need it. This can also help reduce your fuel bills. (For a choice of control systems, see Control Systems section).

Eco Friendly

The larger surface area afforded by ThermaSkirt[®] enables renewables such as solar panels or heat pump system to be used. As it is fitted 'above ground' it can be installed in many more existing buildings - something that would be impossible without the upheaval required to fit underfloor heating.

Versatile

ThermaSkirt[®] can be installed directly onto an existing central heating system if required, eliminating the need for sophisticated manifold, control & actuators. Alternatively, a manifold and room sensor may be employed for precise room temperature and surface temperature control. (See Control Systems - Thermiser).

- ✓ ThermaSkirt provides the skirting boards and heating for your home
- ✓ True radiant heating solution like under floor heating, without the hassle
- ✓ Available in a range of profiles, finishes and colours to suit your home
- Easy to install renovation or new-build, extension or conversion
- ✓ Works with conventional gas and renewables such as Heat Pumps and Solar Thermal
- ✓ Manufactured in the UK & tested to European Standards EN442-1
- ✓ Elegantly heats your room without the drying effects of reverse cycle air-con
- ✓ Improved Energy efficiency, typically up to 75% with renewables
- ✔ Clean, hygienic heat, that's maintenance free
- ✓ Quickly creates a comfortable, controllable & even room temperature
- Safe & Secure with no sharp edges or exposed pipes, uses low operating temperatures
- Simple re-decoration with no draining down of the system required

Mixed Systems

ThermaSkirt[®] can work in conjunction with UFH to provide a responsive and complimentary alternative at 1st floor, or when renewable energy sources are employed. ThermaSkirt[®] can be installed and operated in conjunction with existing wood burners.







All images shown are real customer installations

.. distributes heat quickly and evenly all round the room

Where Can I Use It?





Conservatories, bi-fold fold doors, basements and loft conversions

Heating a conservatory is notoriously hard to do, and with many constructed with low walls or bi-folding doors, usable wall space is at a premium.

ThermaSkirt[®] can provide a number of innovative solutions, including curved walls, colour match foil to the windows, and across-the-threshold heating to ensure the conservatory is as comfortable and as cosy as is practically possible.



All images shown are real customer installations.



Living and Dining Spaces

By freeing up valuable wall space and improving the comfort levels of your living and dining spaces, you can increase the desirability and value of your home.


ThermaSkirt[®] is supplied with a removable top 'caulking gasket' and bottom 'cable cover trim'. The colour coordinated caulking gasket enables you to remove it for painting and decorating, and replace for a perfect neat finish, whilst the removable bottom cable cover allows you to route computer, home cinema and AV cables around the room, hidden behind the skirting.

Kitchens, Bathrooms and Bedrooms

Even rooms with fitted furniture can have ThermaSkirt[®]. By installing along the plinths of the units you can maximise usable storage space. The plinth heating panels are easily fixed into place onto the existing plinths if required. The Urban LT and Deco PR are most suitable for this application.



.. designed and manufactured for contemporary living



room heating system can operate at lower temperatures.

Lower operating temperatures allow the heat pumps and solar thermal systems to achieve a greater Coefficient of Performance (CoP). Higher operating temperatures reduce the heat pumps and solar thermal systems CoP and thus efficiency.

Lower operating temperatures therefore require greater surface areas and better heat distribution - something ThermaSkirt[®] easily delivers. Underfloor heating is often promoted as the most suitable room heating system, but this would require major disruption to an existing property and is practically impossible to achieve full efficiency under timber or carpet floor coverings.

ThermaSkirt[®] is suitable for the retro fitting of renewable heat sources such as heat pumps, as it provides the greater surface area and even heat distribution of UFH, with minimal disruption and faster response times.

The most common form of heating used for renovation and retrofit projects in Australia is reverse cycle air conditioning. ThermaSkirt offers a much more comfortable and energy efficient alternative that gently warms a room from the floor up.



ThermaSkirt is also the winner of the prestigious Best Innovative Product award at the UK's National Heat Pump Awards for 2012.



Surface Temperature Controls

Special low surface temperature controls are available for use in Nurseries, Care Homes and all sensitive areas.







.. lower operating temperatures and greater efficiency

Profiles and Colours

ThermaSkirt is uniquely available in 4 distinct profiles and over 6 different finishes to suit any property or development. Special profiles and finishes may be made to order, depending on the size of the project.



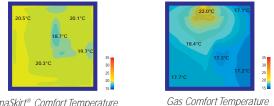
Greater Comfort = Greater Energy Efficiency

As ThermaSkirt[®] heats the room from all directions at low level, you eliminate drafts or hot spots created by the convection (movement of air) that electric or gas heaters need to heat the room. Heat rises and then cools meaning that electric or gas heaters heat the ceiling first before you - often requiring heat output to be up to 30% bigger than the room requires to compensate.

Test results show that the unique thermal distribution pattern of ThermaSkirt[®] is practically identical to underfloor heating (UFH), with only a ± 1.3 °C variation compared to a standard heater with a *massive* 13°C variation (BSRIA test report 51397/1).

This equates to at least a 13% improvement in energy efficiency.





ThermaSkirt® Comfort Temperature

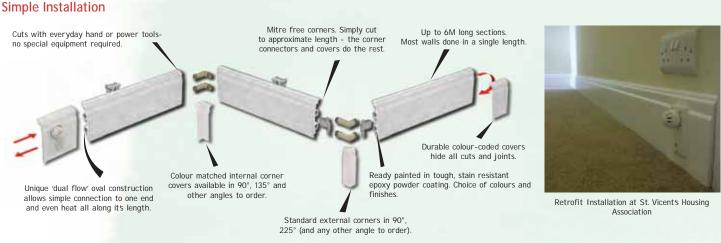
.. heat distribution proven to be far superior to stand-alone heaters

Easy to Install

ThermaSkirt[®] can be installed into both new build and refurbishment projects. As it is 'above ground' there is minimal disturbance to the property and there is no restriction on the final choice of floor finish - ThermaSkirt[®] works as well with carpets and laminate as it does with tiles or marble.

In a new build, ThermaSkirt[®] can reduce and simplify pipework runs as feed and returns are to 'one end' of the room, usually near the door, and it eliminates the need for additional skirting board, its installation and painting.

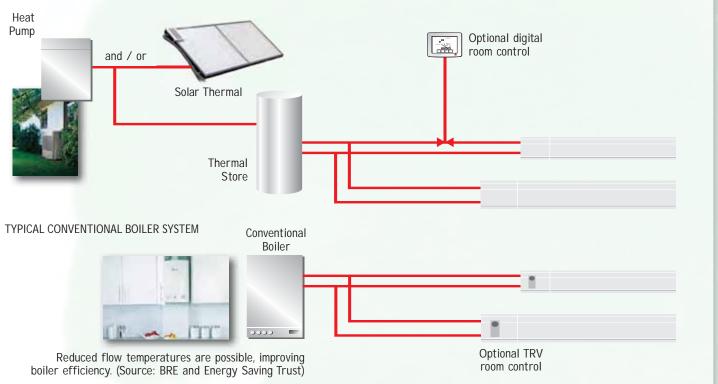
Matching MDF in all profiles is available for other non-heated areas. Special solutions including curved wall sections, crossing thresholds, heating across bi-fold doors and even up and over doors are all available with ThermaSkirt[®].



Highly efficient aluminium composite extrusion gives up to 170W per metre length.

Typical Installation Examples

TYPICAL RENEWABLE ENERGY SOURCE SYSTEM



.. stylish, practical and energy efficient


Tel: 1300 866 911

Flow Control Systems

Simple mechanical TRV, either 'on board' or via capillary operation, provides a cost effective and practical room control system. TherMiser control systems are designed to provide precise remote control of ThermaSkirt heating system, to closely maintain the desired room temperature and timings and providing a completely discreet heating system. Low surface temperature control for additional safety, or wireless multi-room zone control for ease of installation are also available.

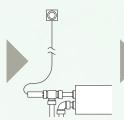
MECHANICAL MANUAL TRV





WALL MOUNTED CAPILLARY ACTION TRV







- Simple comfort control TRV
 - 'On-board' design for instant operation
- Colour coordinated knob 1 and facia plate
- Integrated lock shield valve for local isolation
- control at accessible height
- Ideal for care homes or elderly residents
- Accurate temperature with lockable Min/Max settings
- Simple room temperature V Easy to clean and easy to read

✓ Direct connection to

standard 15mm pipes

✓ Miniature capilliary tube connects to hidden TRV control valve

ELECTRONIC

THERMISER SINGLE ROOM & LOW SURFACE TEMPERATURE CONTROL SYSTEM Hard Wired, Type TM- ETS with TM RCV **Electronic Touch Screen** Standard 35mm Switch with 7 day/ 4 period back box mounting programming 230v AC control Room and ThermaSkirt ✓ Eliminates manual TRV surface temperature control knob on skirting control for LST applications such as hospitals, care **RCV Flow Control Valve** homes and nurseries. WIRELESS 2 ROOM / CONTROL SYSTEM Type TM WTS & TM RC1 shown with TM RCV ✓ Wireless Touch Screen ✓ Control valve secreted in with 7 day/4period cupboard or floor/wall/ programming. ceiling void ✓ 2 Zone wireless receiver Rechargeable battery ~ can control 2 separate (Touch Screen) zones/room 230v Hard wire supply to Eliminates manual TRV TM RC1 and onto TM RCV Repeater RC1 control valve control knob on skirting WIRELESS MULTI ROOM MANIFOLD CONTROL SYSTEM

Type TM - WTS



- ✓ Rechargeable, portable touch screen thermostats
- Programmable for time & temperature.
- Complete range of 1 manifolds from 2 - 8 ways

.. heat, when and where you want it - quickly

Performance *

		Typical Radiator Temp.	Typical Heat Pump/Solar Thermal System				Typical Boiler Flow Temps.		
Output/Flow Temp	Profile	∆T50 (72°C/160°F flow)	40°C / 104°F	45°C / 113°F	50°C / 122°F	55°C / 131°F	60°C / 140°F	70°C / 158°F	75°C / 167°F
Watts/m	URBAN LT	148.5	46	59	73	88	104	142	159
@ 56 g/sec	CLASSIC TS	150	47	60	74	89	105	144	160
flowrate	REGENCY OG	171	53	68	84	101	119	163	183
	DECO PR	134	41.5	53	66	79	94	128	143

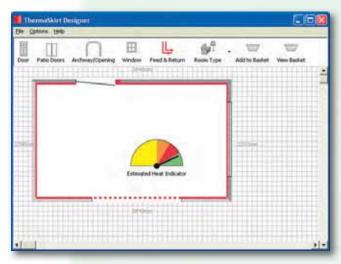
∆T50 is the EN 442-1 norm for Low flow temperature to maximise comparing radiator outputs annualized COP Renewables often produce flow temperatures in excess of 45° if required Reducing flow temperatures ensures condensing boilers operate most efficiently 100% of the time and not just on start-up. (Source: BRE & Energy Saving Trust).

* DiscreteHeat recommends an allowance of up to 3% to these outputs on exterior walls to allow for back losses. Further precautions may be required depending on the age and/or nature of the construction of the building - please contact DiscreteHeat for advice.



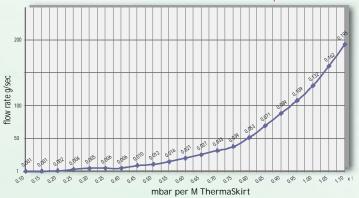
Performance Vs Flow Rate

Output in Watts/m (or BTU/ft) is only slightly affected over a wide range of flow rates. Our typical test data is based on 56g/sec in accordance with the BSRIA test BS EN 442-1. Output data is given here for flow rates between 10g/sec & 112g/sec which covers the lower and upper ranges of suitable performance for central heating systems.



ThermaSkirt Design On-line Screen

ThermaSkirt Flow Resistance mbar per M



For more technical details please visit: <u>www.thermaskirt.com/technicaldata.aspx</u>

Design On-line

Log on to our website - www.themaskirt.com.au and go to the software page. Just follow the simple steps and you can create your own ThermaSkirt® heating system - in minutes! It will even work out your heat loss estimate!

ThermaSkirt[®] can be supplied in pre-cut ready-to-install room kits, complete with your numbered room plan. You or your installer can also buy in 6m lengths and follow the step-by-step instructions supplied. Our unique algorithm program will give you a cutting schedule to minimise waste when you click 'Cut it Yourself' on the checkout page.

Full instructions from: www.thermaskirt.com.au

Warranty: ThermaSkirt[®] is protected by a 10 year parts warranty on all wet parts when installed in accordance with BS EN 5793. Further details at: www.thermaskirt.com.au



ThermaSkirt is protected by patents, granted and pending in the UK, Europe, Australasia, China & the USA.